



MADE IN THE *USA* WITH PRIDE

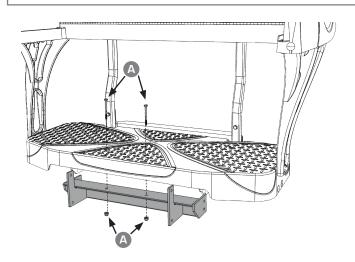


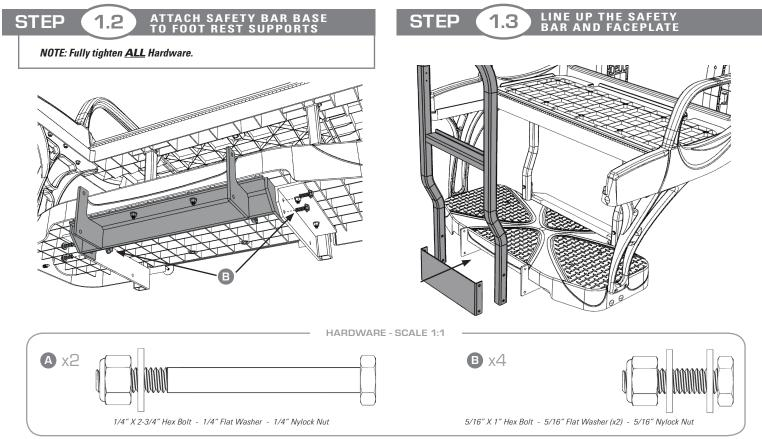
MAX 6 • CRUZ W/ HEAVY-DUTY SAFETY BAR

IMPORTANT: Do not fully tighten hardware until instructed. Read through all instructions before beginning installation. CRUZ HEAVY-DUTY SAFETY BAR OPTIONAL ACCESSORY (Sold Separately)

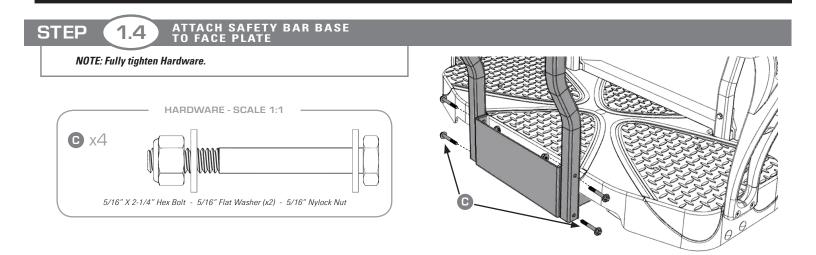


NOTE: **DO NOT** fully tighten Hardware until next step.





CAT-15 Max6 Cruz HD Safety Bar & Cup Holders / July 26, 2022 / Manufactured By Custom Golf Car Supply, Inc.



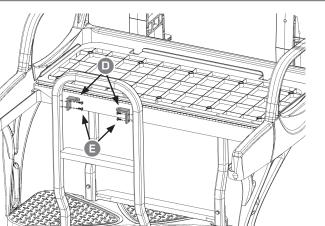
CUP HOLDERS



OPTIONAL ACCESSORY (Sold Separately)

STEP **2.1** ATTACH CUP HOLDER BRACKETS X2

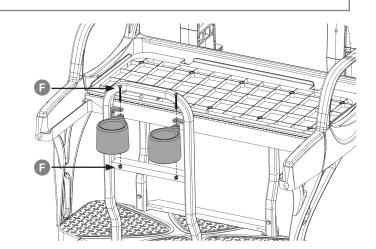
Remove the plastic plugs that cover the inside holes and attach brackets (D). using sheet metal screw (E).



NOTE: Fully tighten Hardware.

STEP

2.2



ATTACH CUP HOLDER X2

